

A Convenient Synthesis of Thiol, Trithiocarbonate and Disulfide

Sudershan R. Gondi*, Christiana Julia Rissing, and David Y. Son

Department of Chemistry, Southern Methodist University, Dallas, TX 75275-0314, U.S.A.

Abstract

Synthesis of unsymmetrical trithiocarbonate sulfonate salt, along with disulfide, thiol and symmetrical trithiocarbonate from 3-mercapto-1-propane-sulfonic acid, sodium salt with, without of phase transfer catalyst and under various reaction conditions are described. The obtained compounds having divergent usefulness in RAFT polymerization, sulfonyl preparation and having capable of binding in a multidentate fashion to soft transition metal ions.

Keywords

Symmetrical and unsymmetrical trithiocarbonate, disulfide, thiol, sulfonate salts.

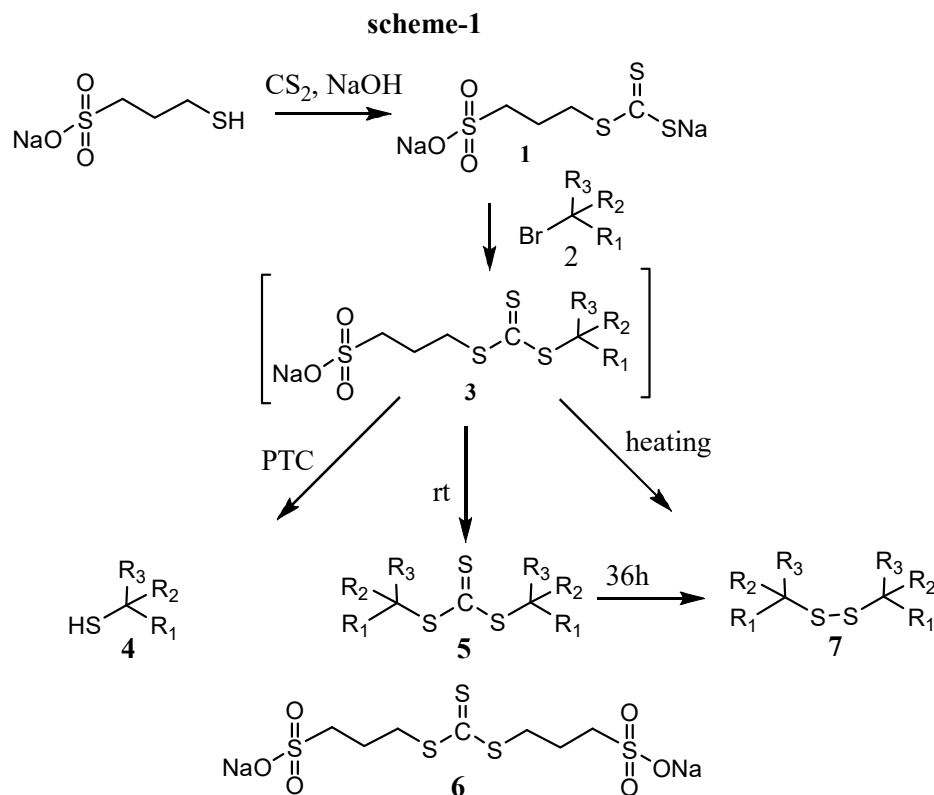
INTRODUCTION

The industrial demand for novel synthetic materials with specific properties is constantly growing. From an academic point of view, this has resulted in tremendous effort being put into the research and development of new methods of polymerization that yield polymers with tailored structures and the desired properties. Preparation of polymers with controlled architectures can be achieved by making use of controlled polymerization¹⁻² techniques such as ionic polymerization, nitroxide-mediated polymerization (NMP), atom transfer radical polymerization (ATRP), and lately, (RAFT) reversible addition fragmentation chain transfer polymerization.³ Of all these methods, RAFT polymerization is often reported as being the most

versatile, as it is fairly tolerant to impurities and can be used with a wide range of monomers. The control in RAFT-mediated polymerization is achieved by using trithiocarbonate compounds.⁴⁻⁶ Usually, thiol in presence of CS₂ and halides are used for synthesis of trithiocarbonate.^{2, 7-9}

Present Work:

This present article deals with the preparation of trithiocarbonate salt (**1**) from commercially available, water soluble, sodium salt of 3-mercapto-1-propane-sulfonic acid in presence of carbon disulfide and NaOH, which is stable intermediate and stored in solution. The salt **1** reacts with bromo compounds **2** gives unsymmetrical **3** (organic salt). The stability of **3** depends on bromo substrate and reaction conditions. In presence of phase transfer catalyst **3** gives thiol (**4**), without PTC at room gives symmetrical trithiocarbonate (**5**), and water-soluble sulfonate polymer (**6**) and without PTC under heating conditions disulfide (**7**). (scheme-1).



When intermediate, trithiocarbonate sodium salt (**1**) reacts with primary bromide (**2a-2d**), secondary bromide (**2e-2f**) and tertiary bromide (**2g**) in presence of catalytic amount of phase transfer catalyst, gives unsymmetrical salt (**3**), which subsequently cleaved to give thiol (**4a-4g**). When bromo compounds not having beta phenyl group (**2h-2j**) gives unsymmetrical trithiocarbonate salt (**3h-3j**). Under this condition, it is observed that nitrile (**4d**) was hydrolyzed to amide and the methyl ester (**4f**) was saponified to corresponding acid. (table-1).

Table-1, with PTC

entry	Substrate	R ₁	R ₂	R ₃	unsym-TTC (3)	yield	Thiol (4)	yield
1	2a	MeOC ₂ H ₄ OCH ₂	H	H			4a	65
2	2b	CH ₂ COOH	H	H			4b	78
3	2c	COOH	H	H			4c	72
4	2d	CN	H	H			4d	72
5	2e	COOH	H	CH ₃			4e	73
6	2f	COOCH ₃	H	CH ₃			4f	84
7	2g	COOH	CH ₃	CH ₃			4g	63
8	2h	Ph	H	CH ₃	3g	95	4h	0
9	2i	4-Br-Ph	H	H	3h	98	4i	0
10	2j	4-OMe-Ph	H	H	3j	95	4j	0

When intermediate trithiocarbonate sodium salt (**1**) reacts with substrate (**2e,2g-2k**) gives respective symmetrical trithiocarbonate (**5e, 5g-5k**) along with sulfonate salt (**6**). The compound **6** is freely soluble in water, and its structure is confirmed by single crystal data. (table-2).

Table-2, without PTC at room temperature

entry	Substrate	R ₁	R ₂	R ₃	sym-TTC (5)	yield	Disulfide (7)	yield
1	2e	COOH	H	CH ₃	5e	91		
2	2g	COOH	CH ₃	CH ₃	5i	62		
3	2h	Ph	H	CH ₃	5h	80		
4	2i	4-Br-Ph	H	H	5i	70		
5	2j	4-OMe-Ph	H	H	5j	78		
6	2k	4-Cl-Ph	H	H	5k	80		

When intermediate, trithiocarbonate sodium salt (**1**) reacts with primary bromide (**2a**), secondary bromide (**2h-2k**) under heating condition gives corresponding disulfide (**7a**, **7h-7k**) at pH 14 by extracting with organic solvents, upon acidification (pH4) of aqueous layer, respective thiols (**4a**, **4h-4k**) were isolated (table-3). This method is superior for synthesis of disulfide in odor free environment, over its preparation from sulfide,¹⁰⁻¹¹ halides,¹²⁻¹³ and metal sulfur.¹⁴ The PTC method as well as heating (80°C) method are superior for thiol synthesis over reported methods from halide¹⁵⁻¹⁶ and in particular from thiourea¹⁷ under basic condition, and by reacting alcohol with Lawesson's reagent¹⁸⁻¹⁹.

Table-3, without PTC at heating

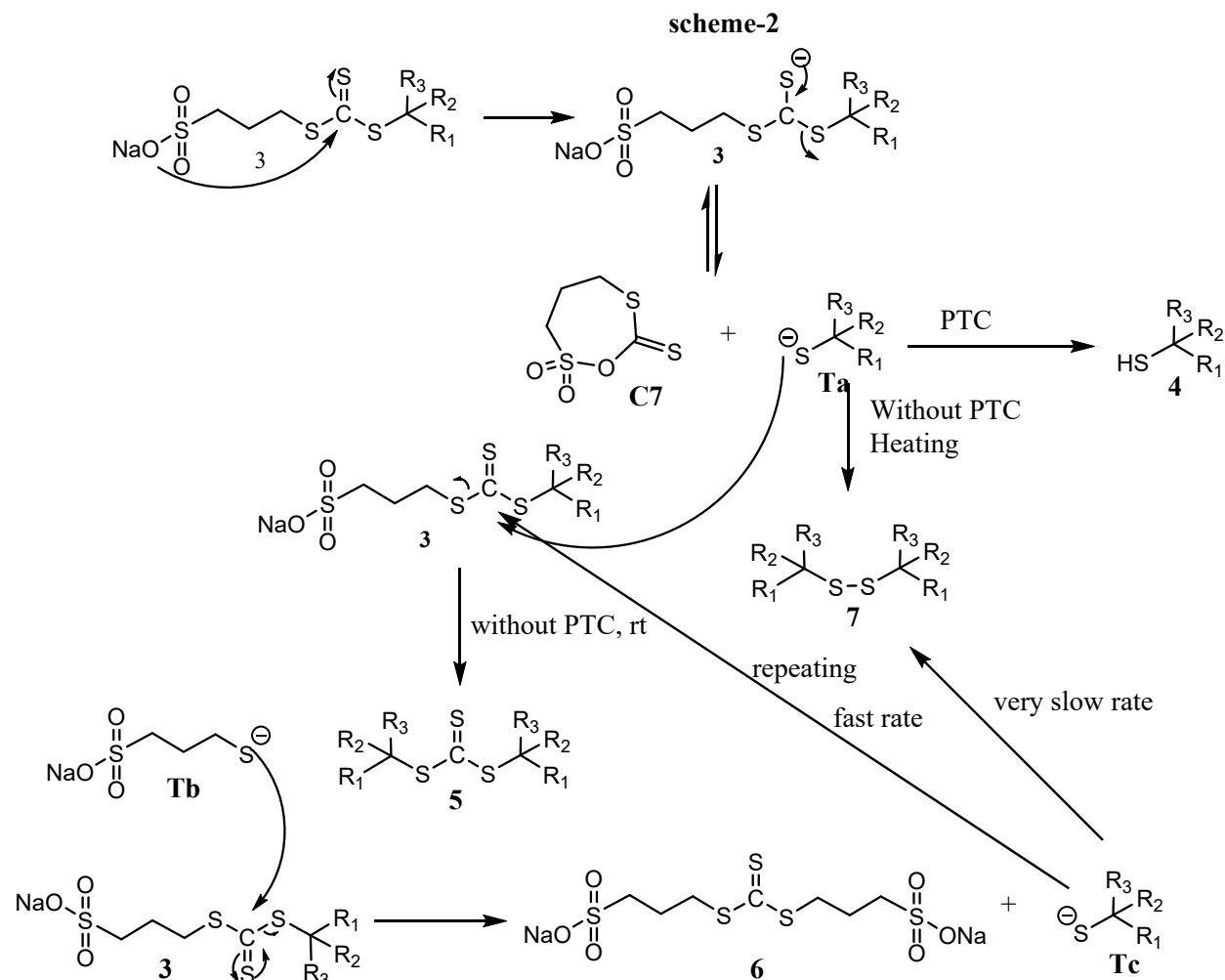
entry	Substrate	R ₁	R ₂	R ₃	Thiol (4)	yield	Disulfide (7)	yield
1	2a	MeOC ₂ H ₄ OCH ₂	H	H	4a	44	7a	42
2	2h	Ph	H	CH ₃	4h	36	7h	40
3	2i	4-Br-Ph	H	H	4i	40	7i	38
4	2j	4-OMe-Ph	H	H	5j	38	7j	36
5	2k	4-Cl-Ph	H	H	4k	42	7k	40

MECHANISM:

PART-1: The unsymmetrical trithiocarbonate (**3**) in equilibrium as cyclic sulfone²⁰ (**C7**) and thiolate ion (**Ta**). In presence of PTC catalyst, the equilibrium shift forwards, as primary bromide

substrate (**2a-2c**), secondary bromide substrate (**2d-2f**) tertiary bromide substrate (**2g**) gives thiols, where sodium thiolate ion (**Ta**) gives thiols (**4a-4e and 4g**) on acidification. In case of substrate with beta phenyl groups (**2h-2j**), the equilibrium is backward in undissociated stage (**3h-3j**) and not given any thiols. It is observed that PTC preventing the self-coupling of thiolate ion (**Ta**) to form disulfide (**7**) and preventing chain propagation reaction i.e., attaching on another molecule of **3** in the formation of **6**. (scheme-2)

PART-2: without PTC catalyst, the sodium thiolate ion (**Ta**) (initiation) attacks another molecule of **3** to give the symmetrical trithiocarbonate (TTC) **5** and 3-mercapto-1-propane-sulfonicacid thiolate ion (**Tb**), as soon it forms, it will attack another molecule **3** to give the stable undissociated di sodium salt (**6**) by liberating sodium thiolate ion (**Tc**), so that propagation of reaction goes on until consumption of **3**. The aliquot workup shows symmetrical trithiocarbonate (**3h** and **3i**), which disappears after 12 h at room temperature. It is also confirmed that disulfide (DS) is not forming from trithiocarbonate (TTC) by doing independent reaction. (scheme-2).



PART-3: without PTC and under heating condition (80°C), thiol (4) formation takes place along with self-coupling of sodium thiolate ion (Ta) to gives the disulfide (7) in all cases. On prolonging the reaction time, exclusively disulfide product (7k) were isolated. Symmetrical trithiocarbonate (5) trace and disodium salt formation (6) is not detected under heating condition (scheme-2).

All new compounds were isolated as air and moisture-stable solids. All compounds were fully characterized using ^1H and ^{13}C NMR spectroscopy and elemental analysis. Organic salts are freely soluble in polar organic solvents DMSO and DMF and moderately soluble in methanol

and ethanol, and insoluble in most organic solvents. The compound **6** is freely soluble in sat. NaHCO₃, pH = 9, 10% HCl, water and dmso. Sodium salt of Trithiocarbonate (**3**) can be useful for transfer surfactants in emulsion polymerizations and symmetrical trithiocarbonate (**5**) for sulfonyl chloride synthesis²¹. These compounds (**5** and **7**) possess multiple sulfur atoms and are thus capable of binding in a multidentate fashion to soft transition metal ions.²²⁻²⁴ A reaction of these ligands with late transition metal ions is a current focus in our laboratory.

Conclusions

We have prepared a series of new unsymmetrical and symmetrical trithiocarbonate, thiol and disulfide compounds containing different other functional groups by using of commercially available, water soluble, mercaptan salt. The synthetic procedure is straightforward, and the products are obtained in good to excellent yields without any chromatographic purification. Excellent solubility properties and the presence of electron donor groups on arms of trithiocarbonate described herein may be advantageous in applications RAFT polymerization and ligand preparation using transition metals.

ACKNOWLEDGMENTS

The authors thank the National Science Foundation and the Welch Foundation for support of this work.

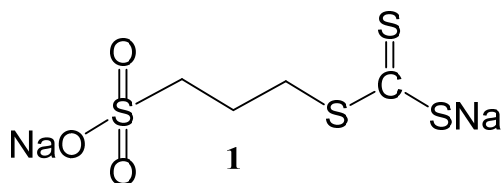
Declaration of Competing Interest The authors declare that they have no known competing financial interests.

Data and materials availability: Requests for materials should be addressed to Sudershan Gondi (gondisr@gmail.com)

EXPERIMENTAL SECTION:

3-mercapto-1-propane-sulfonicacid, sodium salt and carbon disulfide were obtained from Acros and Aldrich respectively. All other materials were reagent grade unless otherwise specified. All reactions were carried out in a dry nitrogen atmosphere. ^1H and ^{13}C NMR spectra were obtained on a 400-MHz Bruker Avance NMR spectrometer. Infrared spectra were obtained on a Nicolet Magna-IR 560 spectrometer E.S.P. Elemental analyses were obtained with a CE Elantech Thermo-Finnigan Flash 1112 CHN elemental analyzer. Melting points were collected on a TA Instruments DSC 2010 Differential Scanning Calorimeter using a heating rate of $108^\circ\text{C}/\text{min}$ and nitrogen as a purge gas.

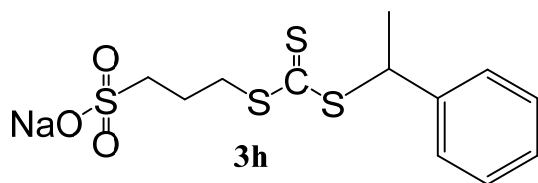
3-Dithiocarboxysulfanyl-propane-1-sulfonicacid disodium salt (1): To a solution of 3-



mercapto-1-propane-sulfonicacid, sodium salt, (10.0 g, 56.0 mmol) in 80 mL of water, add freshly prepared (20 mL) of (6.73 g, 168 mmol) NaOH solution. After stirring at room temperature for 30 minutes, add

carbon disulfide (3.36 mL, 5.6 mmol) drop wise over a period of 5 minutes. Stir the reaction mixture for overnight (18 h). This is stock solution, which is stable for over months, 15.5 g (56 mmol) in 100 mL. 1.56 g (5.6 mmol) of in situ salt in 10 mL or 1.0 g (3.6 mmol) of in situ salt in 6.45 mL. ^1H -NMR (400 MHz, d_2O): δ 3.30-3.26 (t, 2H, $J = 7.0$ Hz, $-\text{CH}_2\text{SO}_3$), 3.01-2.97 (t, 2H, $J = 7.2$ Hz, $-\text{CH}_2\text{S}$), 2.10-2.07 (m, 2H, $-\text{CH}_2\text{CH}_2\text{S}$). ^{13}C -NMR (100.6 MHz, d_2O): δ 50.4 ($-\text{CH}_2\text{SO}_3$), 40.0 ($-\text{CH}_2\text{S}$), 23.9 ($-\text{CH}_2\text{CH}_2\text{S}$). IR (KBr) (wavenumber, cm^{-1}): 3442, 2985 (C-Cs), 1638, 1443, 1408, 1194, 1048 (C=S), 870 (C-Cb). Elemental Analysis, Calcd for $\text{C}_4\text{H}_6\text{Na}_2\text{O}_3\text{S}_4$: C) 17.39%, H) 2.19%. Found: C) 17.39%, H) 2.19%.

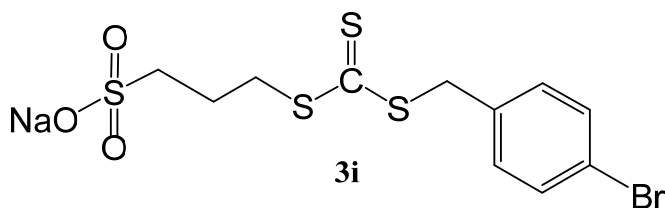
3-(1-Phenyl-ethylsulfanylthiocarbonylsulfanyl)-propane-1-sulfonic acid sodium salt²⁵ (3h):



To a 6.45 mL (1.0 g, 3.6 mmol) *in situ* solution of in 3-dithiocarboxysulfanyl-propane-1-sulfonic acid disodium salt was added 1-bromoethyl benzene

(667 mg, 5.6 mmol), in presence of catalytic amount of tetrabutylammonium bromide (20 mg). Stir the reaction mixture for overnight (12 h), during reaction time yellow solid is formed. Dilute the reaction mass with water (50 mL), filter, washed with water (50 mL), ether (50 mL) and dry in vacuum to compound **4g** as yellow solid (1.25 g, 98%). Mp 282.6°C. ¹H-NMR (400 MHz, dmso-d₆): δ 7.44-7.42 (d, 2H, *J* = 7.2 Hz, 2,6 Ar-**H**), 7.37-7.33 (t, 2H, *J* = 7.0 Hz, 3,5 Ar-**H**), 7.30-7.27 (t, 1H, *J* = 7.0 Hz, 4-Ar**H**), 5.30-5.24 (q, 1H, *J* = 6.8 Hz, Ar**CH**CH₃), 3.48-3.44 (t, 2H, *J* = 7.1 Hz, -CH₂SO₃), 2.50-2.47 (t, 2H, *J* = 7.0 Hz, -CH₂S), 1.96-1.88 (m, 2H, -CH₂CH₂S) 1.71-1.70 (d, 3H, *J* = 7.0 Hz, Ar**CH**CH₃). ¹³C-NMR (100.6 MHz, dmso-d₆): δ 141.6 (C1-Ar), 129.5 (C2 & C6-Ar), 128.6 (C3 & C5-Ar), 128.4 (C4-Ar), 50.6 (-CH₂SO₃), 50.6 (Ar-CH-CH₃), 36.2 (-CH₂S), 24.9 (-CH₂CH₂S), 22.0 (Ar-CH-CH₃). IR (KBr) (wavenumber, cm⁻¹): 3509, 2929 (C-S), 1627, 1439, 1173, 1057 (C=S), 820 (C-Cb). Elemental Analysis, Calcd for C₁₂H₁₅NaO₃S₄: C) 40.97%, H) 4.38%. Found: C) 40.27%, H) 4.68%.

3-(4-Bromo-benzylsulfanylthiocarbonylsulfanyl)-propane-1-sulfonic acid sodium salt²⁶ (3i):

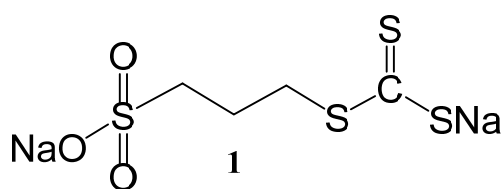


In the manner described above, 6.45 mL (1.0 g, 3.6 mmol) *in situ* solution of 3-dithiocarboxysulfanyl-propane-1 sulfonic acid disodium salt was treated with 4-

bromo benzyl bromide (0.905 mg, 3.6 mmol) in presence catalytic amount of

tetrabutylammonium bromide (20 mg) to obtain compound **3h** (1.45 g, 95%). MP 236.6°C, ¹H-NMR (400 MHz, dmso-d₆): δ 7.51 (s, 2H), 7.35 (2H), 4.64 (s, 2H), 3.49 (s, 2H), 2.51 (s, 2H), 1.98 (s, 2H). ¹³C-NMR (400 MHz, dmso-d₆): δ 135.8, 132.3, 132.2, 121.8, 50.6, 40.2, 36.5, 24.9 IR (KBr): 3508, 2930, 1630, 736 (medium), 1485, 1217, 1176, 1058, 820 cm⁻¹ (strong). Elemental Analysis: Calcd: C, 31.21, H, 2.86. Found: C, 30.58, H, 3.26.

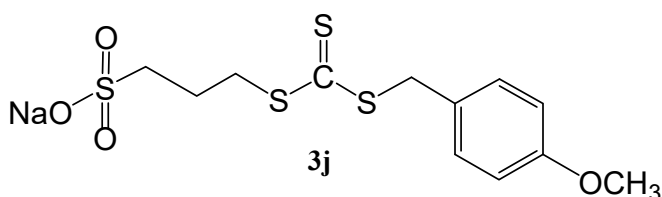
After acidification, Sulfonic acid shows Mp 240.82°C. ¹H-NMR (400 MHz, dmso-d₆): δ 7.53-



7.51 (d, 2H, *J* = 7.54 Hz, 3,5 Ar-**H**), 7.36-7.31 (d, 2H, *J* = 7.51 Hz, 2,6 Ar-**H**), 4.65 (s, 2H, ArCH₂S), 3.49-3.47 (d, 2H, *J* = 6.67 Hz, -CH₂SO₃), 2.50 (s, 2H, -CH₂S),

1.96-1.94 (d, 2H, *J* = 6.65 Hz, -CH₂CH₂S). ¹³C-NMR (100.6 MHz, dmso-d₆): δ 135.8 (C1-Ar), 132.3 (C2 & C6-Ar), 132.2 (C3 & C5-Ar), 121.6 (C4-Ar), 50.7 (-CH₂SO₃), 40.2 (Ar-CH₂S), 36.6 (-CH₂S), 24.9 (-CH₂CH₂S). IR (KBr) (wavenumber, cm⁻¹): 3513, 2931 (C-Cs), 1627, 1486, 1287, 1173, 1064 (C=S), 817 (C-Cb). Elemental Analysis, Calcd for C₁₁H₁₃BrO₃S₄: C) 31.21%, H) 2.86%. Found: C) 31.28%, H) 3.17%.

3-(4-methoxy-benzylsulfanylthiocarbonylsulfanyl)-propane-1-sulfonic acid sodium salt²⁶



(3j): In the manner described above,

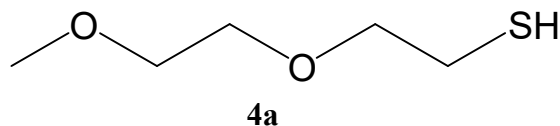
6.45 mL (1.0 g, 3.6 mmol) *in situ*

solution of 3-dithiocarboxysulfanyl-

propane-1-sulfonic acid disodium salt was treated with 4-methoxy benzyl chloride (0.562 mg, 3.6 mmol) in presence catalytic amount of tetrabutylammonium bromide (20 mg) to obtain compound **3j** (1.3 g, 95%), ¹H-NMR (400 MHz, dmso-d₆): δ 7.30 (d, *J* = 8.4 Hz, 2H), 6.78 (d, *J* = 8.4 Hz, 2H), 4.59 (s, 2H), 3.71 (s, 3H), 3.47 (t, *J* = 7.3 Hz, 2H), 2.58-2.43 (m, 2H), 1.93 (t, *J* =

7.3 Hz, 2H), ^{13}C -NMR (400 MHz, $\text{dms}\text{-d}_6$): δ 224.2, 159.2, 130.9, 127.0, 114.4, 55.5, 50.3, 40.5, 35.9, 24.6.

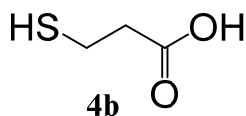
bis[2-(2-methoxyethoxy)-ethanethiol]²⁷ (4a): To a 6.45 mL (1.0 g, 3.6 mmol) in *situ* solution of



in 3-dithiocarboxysulfanyl-propane-1-sulfonicacid disodium salt was added 1-bromo-2-(2-methoxyethoxy)-ethane, (0.66 g, 3.6 mmol) in

presence of catalytic amount of tetra butyl ammonium bromide (20 mg). Stir the reaction mixture for overnight (12 h). Dilute the reaction mixture with water (50 mL) and extract with ether (50 mL). to remove the impurities. The aqueous layer on acidified with concentrated HCl to pH=2, then extract with ether (50 mL X 2), wash the ether layer with water (50 mL), brine solution (50 mL), dried over MgSO_4 and filter. The filtrate was concentrated to give thiol as residual oil. (640 mg, 65%). ^1H -NMR (400 MHz, cdcl_3): δ 3.63.-3.60 (t, 4H, $J = 6.1$ Hz, $\text{CH}_3\text{O}-\text{CH}_2-\text{CH}_2\text{O}-$), 3.56-3.54 (t, 2H, $J = 4.5$ Hz, $-\text{OCH}_2\text{CH}_2\text{S}$), 3.38 (s, 3H, $-\text{OCH}_3$), 2.73-2.68 (m, 2H, $-\text{CH}_2\text{S}$), 1.61-1.57 (t, 1H, SH, $J = 8.2$ Hz, $-\text{CH}_2\text{S}$). ^{13}C -NMR (100.6 MHz, cdcl_3): δ 71.3 ($\text{CH}_3\text{O}-\text{CH}_2-\text{CH}_2\text{O}-$), 70.6 ($\text{CH}_3\text{O}-\text{CH}_2-\text{CH}_2\text{O}-$), 69.8 ($-\text{OCH}_2\text{CH}_2\text{S}$), 58.4 ($-\text{OCH}_3$), 29.7 ($-\text{CH}_2\text{S}$). IR (KBr) (wavenumber, cm^{-1}): 2877 (C-Cs), 1454, 1355, 1293, 1198, 1140 (C=S), 735 (C-Cb). Elemental Analysis, Calcd for $\text{C}_5\text{H}_{12}\text{O}_2\text{S}$: C) 44.09%, H) 8.88%. Found: C) 44.01%, H) 9.19%.

3-Mercaptopropanoic acid²⁸ (4b): In the manner described above, To a 6.45 mL (1.0 g, 3.6

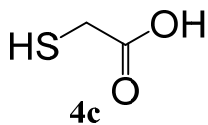


mmol) in *situ* solution of 3-dithiocarboxysulfanyl-propane-1-sulfonicacid disodium salt was treated 3-bromopropoicacid, (0.55 g, 3.6 mmol) in presence catalytic amount of tetrabutylammonium bromide (20 mg) to

obtain product as residual oil (296 mg, 77.8%). ^1H - NMR (400 MHz, CDCl_3): δ 11.67 (br-s, 1H, COOH), 2.77-2.67 (m, 4H, $\text{HSCCH}_2\text{CH}_2$), 1.69-1.67 (t, $J = 7.8$ Hz, SH). NMR (400 MHz, d_2O): δ

2.657-261 (m, 4H, HSCH_2CH_2), ^{13}C -NMR (100.6 MHz, CDCl_3): δ 178.0 (COOH), 38.1 (HSCH_2CH_2), 19.1 ($\text{HOOCCH}_2\text{CH}_2$). ^{13}C -NMR (100.6 MHz, d_2O): δ 178.6 (COOH), 38.2 (HSCH_2CH_2), 19.3 ($\text{HOOCCH}_2\text{CH}_2$).

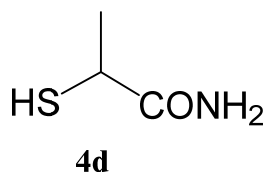
2-Mercaptoacetic acid²⁹ (4c): In the manner described above, To a 6.45 mL (1.0 g, 3.6 mmol) in



situ solution of 3-dithiocarboxysulfanyl-propane-1-sulfonicacid disodium salt was treated 2-bromo acetic acid, (0.5 g, 3.6 mmol) in presence catalytic amount of tetrabutylammonium bromide (20 mg) to obtained product as

residual oil (235 mg, 71.6%). ^1H -NMR (400 MHz, CDCl_3): δ 3.06 (s, 2H, HSCH_2COOH), ^{13}C -NMR (100.6 MHz, d_2O): δ 178.6 (COOH), 29.0 (HSCH_2COOH),

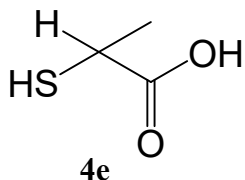
2-Mercapto-2-methyl-propanamide³⁰ (4d): In the manner described above, To a 6.45 mL (1.0



g, 3.6 mmol) in *situ* solution of 3-dithiocarboxysulfanyl-propane-1-sulfonicacid disodium salt was treated 2-bromo propionitrile, (0.48 g, 3.6 mmol) in presence catalytic amount of tetrabutylammonium bromide (20

mg) to obtain product as residual oil (270 mg, 72.5%). ^1H -NMR (400 MHz, d_2O): δ 3.76-3.71 (m, 1H, $-\text{CHCH}_3$), 1.46-1.51 (m, 3H, $-\text{CHCH}_3$). ^{13}C -NMR (100.6 MHz, d_2O): δ 178.2 (CONH₂), 42.9 ($-\text{CHCH}_3$), 17.6 ($-\text{CHCH}_3$).

2-Mercapto-propanoic acid³¹ (4e): To a 6.45 mL (1.0 g, 3.6 mmol) *situ* solution of in 3-

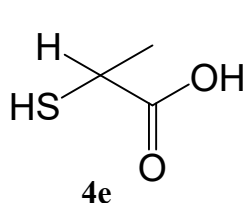


dithiocarboxysulfanyl-propane-1-sulfonicacid disodium salt was added 2-bromopropanoicacid, (560 mg, 3.6 mmol) in presence of catalytic amount of tetra butyl ammonium bromide (20 mg). Stir the reaction mixture for

overnight (12 h). Dilute the reaction mixture with water (50 mL) and extract with ether (50 mL) to discard the impurities. The aqueous layer on acidified with concentrated HCl to pH = 2, then extract with ether (50 mL X 2), and the organic layer was washed with water (100 mL), brine

(100 mL), and then dried over anhydrous magnesium sulfate and filtered. The filtrate was concentrated to give product as residual oil (280 mg, 73%). $^1\text{H-NMR}$ (400 MHz, CDCl_3): δ 11.14 (br-s, 1H, COOH), 3.58-3.50 (m, 1H, HSCHCH_3), 2.25-2.23 (s, $J = 7.8$ Hz, 1H, -SH) 1.55-1.53 (d, $J = 7.8$ Hz, HOOCCHCH_3). $^{13}\text{C-NMR}$ (100.6 MHz, d_2O): δ 180.0 (COOH), 35.5 (HSCHCH_3), 20.6 (HOOCCHCH_3).

2-Mercapto-propanoic acid³¹(4e): In the manner described above, To a 6.45 mL (1.0 g, 3.6



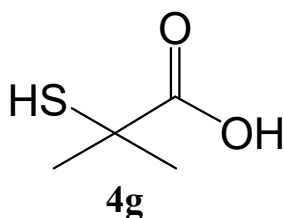
mmol) in *situ* solution of 3-dithiocarboxysulfanyl-propane-1-sulfonic acid

di sodium salt was treated methyl, 2-bromopropionate, (0.55 g, 3.6 mmol)

in presence catalytic amount of tetrabutylammonium bromide (20 mg) to

obtain product as residual oil (327 mg, 84%). NMR values are consistent with the reported values.

2-Mercapto-2-methyl-propanoic acid³² (4g): In the manner described above, To a 6.45 mL



(1.0 g, 3.6 mmol) in *situ* solution of 3-dithiocarboxysulfanyl-propane-

1-sulfonicacid disodium salt was treated 2-bromo-2-methyl propanoic

acid, (0.6 g, 3.6 mmol) in presence catalytic amount of

tetrabutylammonium bromide (20 mg) to obtain product as solid. (270

mg, 63%). Mp 194-196°C. $^1\text{H-NMR}$ (400 MHz, dmsO-d_6): δ 12.74 (br-s, 1H, COOH), 3.45 (s,

1H, HS), 1.44 (s, 6H, $\text{HSC}(\text{CH}_3)_2$) $^{13}\text{C-NMR}$ (100.6 MHz, d_2O): δ 180.0 (COOH), 57.5

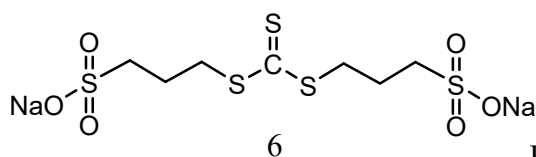
(HSCHCH_3), 30.7 (HOCCCH_3). IR (KBr) (wavenumber, cm^{-1}): 298010, 2654 (C-Cs), 1688,

1464, 1289, 1165, 1113 (C=S), 809 (C-Cb).

3-(3-Sulfo-propylsulfanylthiocarbonylsulfanyl)-propane-1-sulfonic acid, di sodium salt (6):

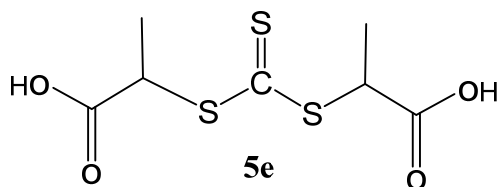
To a 6.45 mL (1.0 g, 3.6 mmol) in *situ* solution of in

3-dithiocarboxysulfanyl-propane-1-sulfonicacid



disodium salt was added 2-bromo propanoic acid, (430 mg, 3.6 mmol). Stir the reaction mixture for overnight (12 h), during reaction time yellow solid is formed. Filter the yellow solid, suspended in acetone, filter and dry in vacuum to give compound **6** (550 mg, 44.1%). Mp >250°C. ¹H-NMR (400 MHz, dmsO-d₆): δ 3.50-3.47 (t, 4H, *J* = 6.8 Hz, -CH₂SO₃), 2.55-2.51 (t, 4H, *J* = 7.2 Hz, -CH₂S), 1.96-1.93 (t, 4H, *J* = 7.0 Hz, -CH₂CH₂S). ¹³C-NMR (100.6 MHz, dmsO-d₆): δ 50.6 (-CH₂SO₃), 36.2 (-CH₂S), 24.9 (-CH₂CH₂S). ¹H-NMR (400 MHz, d₂O): δ 3.50-3.47 (t, 2H, *J* = 7.2 Hz, -CH₂SO₃), 2.96-2.92 (t, 2H, *J* = 7.2 Hz, -CH₂S), 2.13-2.05 (m, 2H, -CH₂CH₂S). ¹³C-NMR (100.6 MHz, d₂O): δ 50.0 (-CH₂SO₃), 35.2 (-CH₂S), 23.6 (-CH₂CH₂S). IR (KBr) (wavenumber, cm⁻¹): 3510, 2931 (C-Cs), 1626, 1418, 1216, 1172, 1049 (C=S), 828 (C-Cb). Elemental Analysis, Calcd for C₇H₁₂BrNa₂O₆S₅: C) 21.10%, H) 3.05%. Found: C) 21.14%, H) 3.70%. Single crystal data confirmed the structure.

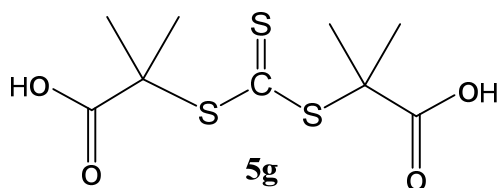
2-mercapto propanoic acid trithiocarbonate³³ (5e): The aqueous layer on acidified with



concentrated HCl to pH 2, Filter the yellow solid and dry in vacuum to give trithiocarbonate **5e** (410 mg, 91%). NMR values are consistent with the reported

values.

2,2'-[(Thioxomethylene)disulfanyl]bis(2-methylpropanoic acid)⁷ (5g): In the manner



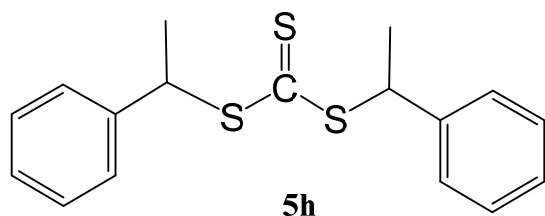
described above, 2.5 g (14 mmol) of 3-mercapto-1-propane-sulfonic acid sodium salt was treated with sodium hydroxide (1.68 g, 42 mmol), carbon disulfide

(1.06 g, 0.84 mL, 14 mmol) followed by 2-bromo-2-methyl-propanoic acid (2.34 g, 14 mmol) .

After the completion of reaction (12h), filtered to remove solid **6** and extracted the aqueous layer on acidified with conc HCl to pH 2, Filter the yellow solid, suspended in hexane, filter and dry in

vacuum to give trithiocarbonate **5g** (1.22 g, 62%). Mp =186.59°C. ¹H-NMR (400 MHz, dmso-d₆): δ 1.58 (s, 12H, S-C(**CH**₃)₂-COOH). ¹³C-NMR (100.6 MHz, dmso-d₆): δ 173.9 (C=O), 57.0 (S-C(**CH**₃)₂-COOH), 25.7 (S-C(**CH**₃)₂-COOH). IR (KBr) (wavenumber, cm⁻¹): 2985 (C-Cs), 1593, 1700 (C=O), 1285, 1063 (C=S), 805 and 761 (C-Cb). Elemental Analysis, Calcd for C₉H₁₄O₄S₃: C) 38.28%, H) 5.00%. Found: C) 38.71%, H) 5.04%.

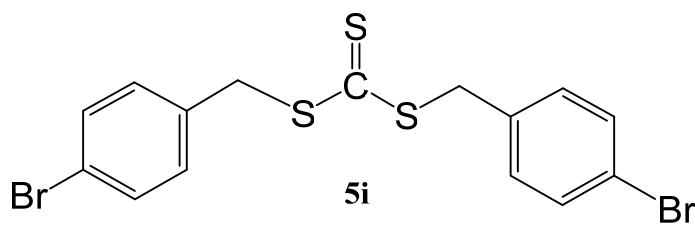
Carbonotrithioic acid, bis(1-phenylethyl) ester³⁴ (**5h**): In the manner described above, to a



6.45 mL (1.0 g, 3.6 mmol) in *situ* solution of 3-dithiocarboxysulfanyl-propane-1-sulfonicacid disodium salt was treated 1-bromo ethyl benzene (0.67 g, 3.6 mmol). After completion of reaction (12

h), filtered to remove solid **6** and extracted with ether 50 mL x 2), and the organic layer was washed with water (100 mL), brine (100 mL), and then dried over anhydrous magnesium sulfate and filtered. The filtrate was concentrated give trithiocarbonate **5h** (460 mg, 80%). ¹H-NMR (400 MHz, CDCl₃): δ 7.35 (m, 5H, Ph), 5.32 (q, 1H, *J* = 7.8 -S**CH**(CH₃), 1.73-1.54 (m, 3H, (S-C(**CH**₃)) ¹³C-NMR (100.6 MHz, CDCl₃): δ 140.9, 128.5, 127.6, 127.6, 49.9 (S-**CH**(CH₃), 21.5 (S-C(**CH**₃)).

Carbonotrithioic acid, bis[(4-bromophenyl) methyl] ester³⁵ (**5i**): In the manner described

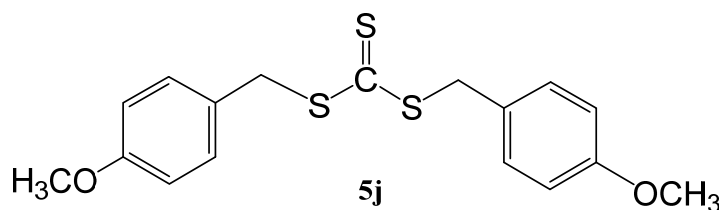


above, to a 6.45 mL (1.0 g, 3.6 mmol) *in situ* solution of 3-dithiocarboxysulfanyl-propane-1-sulfonicacid disodium salt was treated

4-bromobenzylbromide (0.67 g, 3.6 mmol). After the completion of reaction (12h), filtered to

remove solid **6** and extracted the aqueous layer with ether (50 mL x 2), and the organic layer was washed with water (100 mL), brine (100 mL), and then dried over anhydrous magnesium sulfate and filtered. The filtrate was concentrated gives trithiocarbonate **5i** (560mg, 70%). Mp = 93.27°C. The compounds **5i** is confirmed by single crystals data. ¹H-NMR (400 MHz, CDCl₃): δ 7.44 (d, *J* = 8.4 Hz, 2H), 7.21 (d, *J* = 8.4 Hz, 2H), 4.54 (s, 2H, -SCHPh). ¹³C-NMR (100.6 MHz, CDCl₃): δ 134.0, 131.7, 130.6, 121.7, 40.6 (S-CHPh). IR (KBr): 2920, 1895, 1402, 720 (medium), 1483, 1058, 1009, 795 cm⁻¹ (strong). The impurity **cyclic bromine** is also confirmed by single crystals data.

Carbonotrithioic acid, bis[(4-methoxyphenyl) methyl] ester³⁶ (5j): In the manner described



above, to a 6.45 mL (1.0 g, 3.6 mmol)

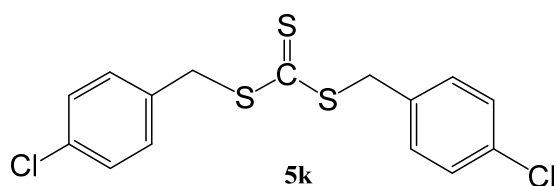
situ solution of 3-

dithiocarboxysulfanyl-propane-1-

sulfonicacid disodium salt was treated

4-methoxybenzylchloride (563 g, 3.6 mmol). After the completion of reaction (12h), filtered to remove solid **6** and extracted the aqueous layer with ether (50 mL x 2), and the organic layer was washed with water (100 mL), brine (100 mL), and then dried over anhydrous magnesium sulfate and filtered. The filtrate was concentrated gives trithiocarbonate **5j** (490 mg, 78%). ¹H-NMR (400 MHz, CDCl₃): δ 7.26 (d, *J* = 8.6 Hz, 2H), 6.84 (d, *J* = 8.7 Hz, 2H), 4.57 (s, 2H, -SCHPh), 3.80 (s, 3H, (PhOCH₃)). ¹³C-NMR (100.6 MHz, CDCl₃): δ 223.1 (C=S), 159.1, 130.5, 126.6, 114.1, 55.2, 41.1.

Carbonotrithioic acid, bis[(4-chlorophenyl) methyl] ester³⁷ (5k): In the manner described

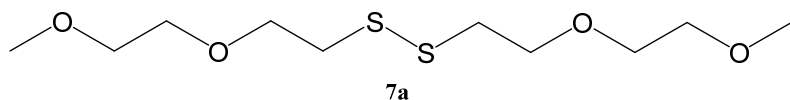


above, to a 6.45 mL (1.0 g, 3.6 mmol) situ solution

of 3-dithiocarboxysulfanyl-propane-1-sulfonicacid

disodium salt was treated 4-chlorobenzylchloride (577 mg, 3.6 mmol). After the completion of reaction (12 h), filtered to remove solid **6** and extracted the aqueous layer with ether (50 mL x 2), and the organic layer was washed with water (100 mL), brine (100 mL), and then dried over anhydrous magnesium sulfate and filtered. The filtrate was concentrated gives trithiocarbonate **5k** (515 g, 80%). Melting point is 55-57°C ¹H-NMR (400 MHz, cdcl₃): δ 7.25 (s, 4H), 4.55 (s, 2H). ¹³C-NMR (400 MHz, cdcl₃): δ 133.6, 133.5, 130.5, 128.8, 40.5. IR (KBr): 2922, 1894, 1404, 722 (medium), 1489, 1091, 1057, 796 cm⁻¹ (strong). The compounds **5k** is confirmed by single crystals data.

bis[2-(2-methoxyethoxy)-ethyl]-disulfide (7a): To a 6.45 mL (1.0 g, 3.6 mmol) in *situ* solution of **6**, was added compounds **2a**



(0.66 g, 3.6 mmol) and heat at

80°C for 2h. After completion of

reaction dilute the reaction mixture with water (50 mL) and extract with ether (25 mL X 2).

Wash the ether layer with wash (50 mL), brine solution (50 mL), dried over MgSO₄ and filter.

The filtrate was concentrated to obtain disulfide **7a** as residual oil (202 mg, 42 %). ¹H-NMR (400

MHz, cdcl₃): δ 3.74-3.61 (m, 8H, CH₃O-CH₂-CH₂O-), 3.55-3.53 (dd, 4H, J = 2.5 Hz and 3.8 Hz,

-OCH₂CH₂S), 3.38 (s, 6H, -OCH₃), 2.78-2.75 (t, 4H, J = 6.9 Hz, -CH₂S). ¹³C-NMR (100.6 MHz,

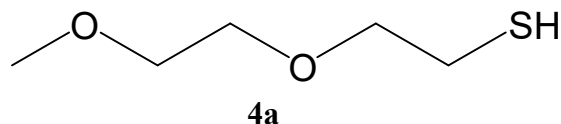
cdcl₃): δ 71.8 (CH₃O-CH₂-CH₂O-), 71.0 (CH₃O-CH₂-CH₂O-), 70.2 (-OCH₂CH₂S), 59.7 (-

OCH₃), 31.7 (-CH₂S). IR (KBr) (wavenumber, cm⁻¹): 2876 (C-Cs), 1354, 1275, 1198, 1100

(C=S), 733 (C-Cb). Elemental Analysis, Calcd for C₁₀H₂₂O₄S₂: C) 44.42%, H) 8.20%. Found:

C) 44.29%, H) 8.19%.

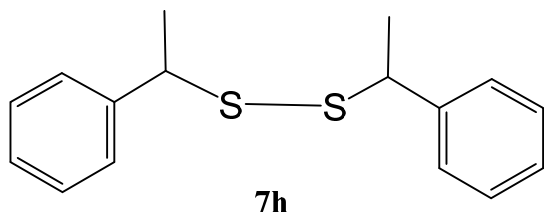
bis[2-(2-methoxyethoxy)-ethanethiol]²⁷ (4a): The aqueous layer on acidified with concentrated



HCl to pH=2, then extract with ether (25 mL X 2), wash the ether layer with water (50 mL), brine solution (50 mL), dried over MgSO₄ and filter. The

filtrate was concentrated to give thiol **4a** as residual oil. (216 mg, 44%).

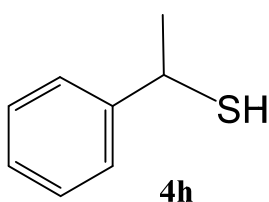
bis(1-phenylethyl) disulfide³⁸ (7h): To a 6.45 mL (1.0 g, 3.6 mmol) in *situ* solution of **6**, was



added 1-bromo ethyl benzene (0.67 g, 3.6 mmol) and heat at 80°C for 2 h. The reaction mixture was dilute with water and extract with ether (25 mL X 2), and the organic layer was washed with water

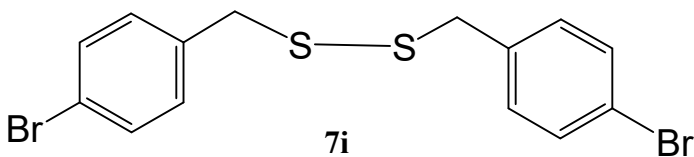
(100 mL), brine (100 mL), and then dried over anhydrous magnesium sulfate and filtered. The filtrate was concentrated give disulfide **7i** (195 mg, 40%). NMR data is consistent with reported values.

1-phenylethyl thiol³⁹ (4h): The aqueous layer on acidified with concentrated HCl to pH=2, then



extract with ether (25 mL X 2), wash the ether layer with water (50 mL), brine solution (50 mL), dried over MgSO₄ and filter. The filtrate was concentrated to give thiol **4i** as residual oil. (170 mg, 36%). NMR data is consistent with reported values.

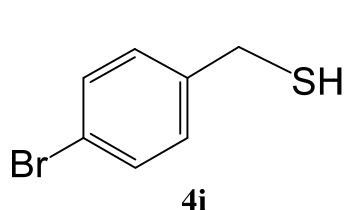
Bis(p-bromobenzyl) disulfide⁴⁰ (7i): To a 6.45 mL (1.0 g, 3.6 mmol) in *situ* solution of **6**, was



added 4-bromobenzylbromide (0.9 g, 3.6 mmol) and heat at 80°C for 2 h. The reaction mixture was dilute with water

and extract with ether (25 mL X 2), and the organic layer was washed with water (100 mL), brine (100 mL), and then dried over anhydrous magnesium sulfate and filtered. The filtrate was concentrated give disulfide **7i** (138 mg, 38%). NMR data is consistent with reported values.

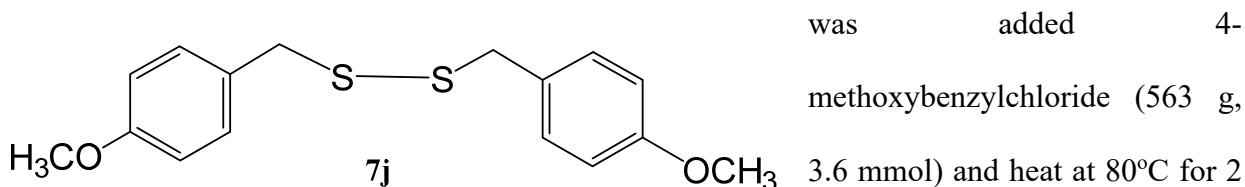
p-bromobenzyl thiol⁴¹ (4i): The aqueous layer on acidified with concentrated HCl to pH=2,



then extract with ether (25 mL X 2), wash the ether layer with water (50 mL), brine solution (50 mL), dried over MgSO₄ and filter. The filtrate was concentrated to give thiol **4i** as residual oil.

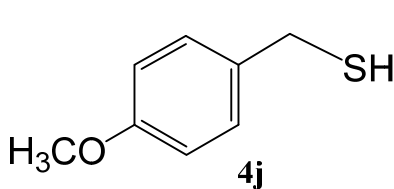
(290 mg, 40%). NMR data is consistent with reported values.

Bis(p-methoxybenzyl) disulfide⁴² (7j): To a 6.45 mL (1.0 g, 3.6 mmol) in *situ* solution of **6**,



was added 4-methoxybenzylchloride (563 g, 3.6 mmol) and heat at 80°C for 2 h. The reaction mixture was dilute with water and extract with ether (25 mL X 2), and the organic layer was washed with water (100 mL), brine (100 mL), and then dried over anhydrous magnesium sulfate and filtered. The filtrate was concentrated give disulfide **7i** (200 mg, 36%). NMR data is consistent with reported values.

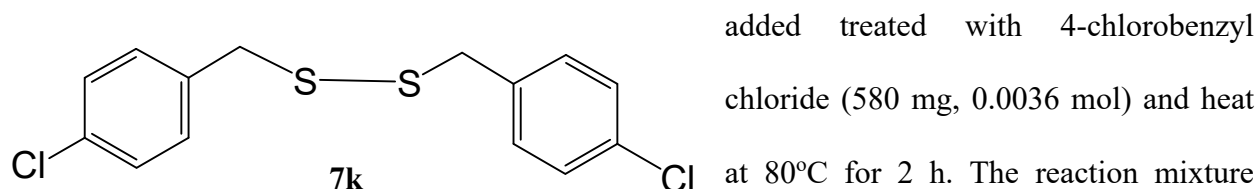
p-methoxybenzyl thiol⁴³ (4j): The aqueous layer on acidified with concentrated HCl to pH=2,



then extract with ether (25 mL X 2), wash the ether layer with water (50 mL), brine solution (50 mL), dried over MgSO₄ and filter. The filtrate was concentrated to give thiol **4i** as residual

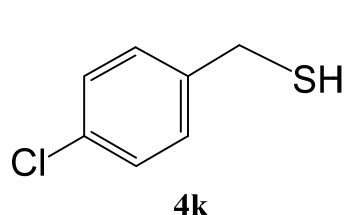
oil. (210 mg, 38%). NMR data is consistent with reported values.

Bis(p-chlorobenzyl) disulfide⁴⁰ (7k): To a 6.45 mL (1.0 g, 3.6 mmol) in *situ* solution of **6**, was



was dilute with water and extract with ether (25 mL X 2), and the organic layer was washed with water (100 mL), brine (100 mL), and then dried over anhydrous magnesium sulfate and filtered. The filtrate was concentrated give 226 mg of disulfide **7k** in 40% yield. Melting point is 51-52°C. ¹H-NMR (400 MHz, cdcl₃): δ 7.30-7.28 (d, 2H, J = 8.3 Hz), 7.16-7.14 (d, 2H, J = 8.3 Hz), 3.57 (s, 2H). ¹³C-NMR (400 MHz, cdcl₃): δ 135.8, 133.3, 130.6, 128.6, 42.4 IR (KBr): 3044, 2907, 1901, 720(medium), 1487, 1092, 1012, 832 cm⁻¹ (strong). The compounds **7k** is confirmed by single crystals data.

p-chlorobenzyl thiol⁴⁴ (4k): The aqueous layer on acidified with concentrated HCl to pH=2,



then extract with ether (25 mL X 2), wash the ether layer with water (50 mL), brine solution (50 mL), dried over MgSO₄ and filter. The filtrate was concentrated to give thiol **4k** as residual oil.

(238 mg, 42%). ¹H-NMR (400 MHz, cdcl₃): δ 7.25-7.19 (m, 4H) 3.66 (d, 2H, J = 8.3 Hz), 1.75 (s, 1H, J = 8.3 Hz). ¹³C-NMR (400 MHz, cdcl₃): δ 139.4, 132.6, 129.2, 128.6 28.1. IR (KBr): 3047, 2933, 1997, (medium), 1490, 1264, 1092, 830 cm⁻¹ (strong).

Reference:

1. Hawker, C. J.; Bosman, A. W.; Harth, E., New Polymer Synthesis by Nitroxide Mediated Living Radical Polymerizations. *Chem. Rev. (Washington, D. C.)* **2001**, *101* (12), 3661-3688.
2. Haven, J. J.; Hendrikx, M.; Junkers, T.; Leenaers, P. J.; Tsompanoglou, T.; Boyer, C.; Xu, J.; Postma, A.; Moad, G., Elements of RAFT navigation: RAFT 20 years later: RAFT-

- synthesis of uniform, sequence-defined (co)polymers. *ACS Symp. Ser.* **2018**, 1284 (Reversible Deactivation Radical Polymerization: Mechanisms and Synthetic Methodologies), 77-103.
3. De, P.; Gondi, S. R.; Roy, D.; Sumerlin, B. S., Boronic Acid-Terminated Polymers: Synthesis by RAFT and Subsequent Supramolecular and Dynamic Covalent Self-Assembly. *Macromolecules (Washington, DC, U. S.)* **2009**, 42 (15), 5614-5621.
 4. Zard, S. Z., Discovery of RAFT/MADIX process: mechanistic insights and polymer chemistry implications. *Macromolecules (Washington, DC, U. S.)* **2020**, 53 (19), 8144-8159.
 5. Favier, A.; Charreyere, M.-T.; Chaumont, P.; Pichot, C., Study of the RAFT Polymerization of a Water-Soluble Bisubstituted Acrylamide Derivative. 1. Influence of the Dithioester Structure. *Macromolecules* **2002**, 35 (22), 8271-8280.
 6. Thomas, D. B.; Convertine, A. J.; Myrick, L. J.; Scales, C. W.; Smith, A. E.; Lowe, A. B.; Vasilieva, Y. A.; Ayres, N.; McCormick, C. L., Kinetics and Molecular Weight Control of the Polymerization of Acrylamide via RAFT. *Macromolecules* **2004**, 37 (24), 8941-8950.
 7. Lai, J. T.; Filla, D.; Shea, R., Functional Polymers from Novel Carboxyl-Terminated Trithiocarbonates as Highly Efficient RAFT Agents. *Macromolecules* **2002**, 35 (18), 6754-6756.
 8. Harrisson, S.; Wooley, K. L., Shell-crosslinked nanostructures from amphiphilic AB and ABA block copolymers of styrene-alt-(maleic anhydride) and styrene: polymerization, assembly and stabilization in one pot. *Chem. Commun. (Cambridge, U. K.)* **2005**, (26), 3259-3261.
 9. Llinas, A.; Ahmed, N.; Cordaro, M.; Laws, A. P.; Frere, J.-M.; Delmarcelle, M.; Silvaggi, N. R.; Kelly, J. A.; Page, M. I., Inactivation of Bacterial DD-Peptidase by β -Sultams. *Biochemistry* **2005**, 44 (21), 7738-7746.
 10. Voronkov, M. G.; Panova, G. M.; Timokhina, L. V.; Gromkova, R. A., Thermal Reactions of Dibenzyl Disulfide and Dibenzyl Sulfide with Metals: A New Route to trans-Stilbene and Dibenzyl. *Russ. J. Gen. Chem.* **2004**, 74 (7), 1043-1045.
 11. El-Wassimy, M. T. M.; Joergensen, K. A.; Lawesson, S. O., The reaction of thiocarbonyl compounds, S,S-acetals and thiols with the 1,4-dioxane-dibromine complex. Convenient methods for the transformation of thiocarbonyl compounds and S,S-acetals into the corresponding carbonyl synthons, and the oxidation of thiols to the corresponding disulfides. *Chem. Scr.* **1984**, 24 (2), 80-3.
 12. Gastaldi, S.; Escoubet, S.; Vanthuyne, N.; Gil, G.; Bertrand, M. P., Dynamic Kinetic Resolution of Amines Involving Biocatalysis and in Situ Free Radical Mediated Racemization. *Organic Letters* **2007**, 9 (5), 837-839.
 13. Gondi, S. R.; Son, D. Y.; Biehl, E. R.; Vempati, R. K., Easy and Rapid Method for Disulfide Syntheses Using Nanophase-Manganese (VII) Oxide Coated Clay. *Phosphorus, Sulfur, and Silicon and the Related Elements* **2009**, 185 (1), 34-39.
 14. Relyea, D. I.; Tawney, P. O.; Williams, A. R., Reaction of the 2-Cyano-2-propyl Radical with Elemental Sulfur. *The Journal of Organic Chemistry* **1962**, 27 (3), 1078-1079.
 15. Martin, D. J.; Greco, C. C., Thiol synthesis. *The Journal of Organic Chemistry* **1968**, 33 (3), 1275-1276.
 16. Nishio, T., Direct conversion of alcohols into thiols. *Journal of the Chemical Society, Perkin Transactions 1* **1993**, (10), 1113-1117.
 17. Howard, J. L.; Schotten, C.; Alston, S. T.; Browne, D. L., Preparation of difluoromethylthioethers through difluoromethylation of disulfides using TMS-CF₂H. *Chemical Communications* **2016**, 52 (54), 8448-8451.
 18. Ozturk, T.; Ertas, E.; Mert, O., Use of Lawesson's Reagent in Organic Syntheses. *Chemical Reviews* **2007**, 107 (11), 5210-5278.

19. Nath, U.; Chowdhury, D.; Pan, S. C., Nonenzymatic Dynamic Kinetic Resolution of in situ Generated Hemithioacetals: Access to 1,3-Disubstituted Phthalans. *Advanced Synthesis & Catalysis* **2018**, *360* (8), 1628-1633.
20. Glatzel, S.; Badi, N.; Päch, M.; Laschewsky, A.; Lutz, J.-F., Well-defined synthetic polymers with a protein-like gelation behavior in water. *Chem Commun (Camb)* **2010**, *46* (25), 4517-4519.
21. Barbero, M.; Cadamuro, S.; Degani, I.; Dughera, S.; Fochi, R. Method for the preparation of mono- and bis-alkyl or aryl sulfonyl chlorides. IT91MI0882A1, 1992.
22. Zhang, H.; Gondi, S. R.; Son, D. Y., Poly[bis(μ 3-benzyloxyiminoacetato)nitratotrisilver(I)]. *Acta Crystallogr., Sect. E: Struct. Rep. Online* **2006**, *62* (7), m1613-m1615.
23. Zhang, H.; Gondi, S. R.; Son, D. Y., Poly[μ 3-1,3-dithiolane-2-methanol- κ 3S:S:S'- μ -nitrate-silver(I)]. *Acta Crystallogr., Sect. E: Struct. Rep. Online* **2006**, *62* (11), m3086-m3088.
24. Gondi, S. R.; Zhang, H.; Son, D. Y., Metallopolymer formation from the interaction of a hydrolyzed dithiolane-carboxylate ligand with Ag(I). *J. Sulfur Chem.* **2011**, *32* (1), 17-21.
25. Benaglia, M.; Spisni, E.; Alberti, A.; Giorgini, L.; Magnoni, F.; Papi, A.; Treossi, E.; Palermo, V., Polymeric micelles using pseudo-amphiphilic block copolymers. *Macromol. Symp.* **2012**, *313-314* (Functional Polymeric Materials and Composites), 51-58.
26. Glatzel, S.; Laschewsky, A.; Lutz, J.-F., Well-Defined Uncharged Polymers with a Sharp UCST in Water and in Physiological Milieu. *Macromolecules* **2011**, *44* (2), 413-415.
27. Comasseto, J. V.; Guarezemini, A. S., Product class 5: alkanethiols. *Sci. Synth.* **2007**, *39*, 391-411.
28. Rucareanu, S.; Gandubert, V. J.; Lennox, R. B., 4-(N,N-Dimethylamino)pyridine-Protected Au Nanoparticles: Versatile Precursors for Water- and Organic-Soluble Gold Nanoparticles. *Chem. Mater.* **2006**, *18* (19), 4674-4680.
29. Lee, M. D.; Tong, W. Y.; Nebl, T.; Pearce, L. A.; Pham, T. M.; Golbaz-Hagh, A.; Puttick, S.; Rose, S.; Adams, T. E.; Williams, C. C., Dual Site-Specific Labeling of an Antibody Fragment through Sortase A and π -Clamp Conjugation. *Bioconjugate Chem.* **2019**, *30* (10), 2539-2543.
30. Yamazaki, H.; Harada, H.; Matsuzaki, K.; Yoshioka, K.; Takase, M.; Ohki, E., Studies on bi-heterocyclic compounds. I. 6-Substituted dihydro-1,4-thiazinones. *Chem. Pharm. Bull.* **1987**, *35* (6), 2243-53.
31. Stamenovic, M. M.; Espeel, P.; Van Camp, W.; Du Prez, F. E., Norbornenyl-Based RAFT Agents for the Preparation of Functional Polymers via Thiol-Ene Chemistry. *Macromolecules (Washington, DC, U. S.)* **2011**, *44* (14), 5619-5630.
32. Campbell, B.; Hood, T.; Shank, N., Synthesis of a new disulfide Fmoc monomer for creating biologically susceptible linkages in peptide nucleic acid oligomers. *Bioorg. Chem.* **2019**, *84*, 394-398.
33. Grover, G. N.; Lee, J.; Matsumoto, N. M.; Maynard, H. D., Aminooxy and Pyridyl Disulfide Telechelic Poly(poly(ethylene glycol) acrylate) by RAFT Polymerization. *Macromolecules (Washington, DC, U. S.)* **2012**, *45* (12), 4958-4965.
34. Yousefi, A., Superbasic system CsOH/DMSO as a reagent for a fast one-step synthesis of symmetrical dialkyl trithiocarbonates. *J. Sulfur Chem.* **2015**, *36* (6), 672-677.
35. Kiasat, A. R.; Mehrjardi, M. F., A novel one-step synthesis of symmetrical dialkyl trithiocarbonates in the presence of phase-transfer catalysis. *J. Chin. Chem. Soc. (Taipei, Taiwan)* **2008**, *55* (3), 639-642.

36. Harano, K.; Taguchi, T., Rearrangements and trans eliminations contrary to the Chugaev reaction. 12. Transformation of sodium O-benzyl xanthogenate to the corresponding trithiocarbonate. *Yakugaku Zasshi* **1974**, *94* (12), 1495-502.
37. Aoyagi, N.; Endo, T., Functional RAFT agents for radical-controlled polymerization: Quantitative synthesis of trithiocarbonates containing functional groups as RAFT agents using equivalent amount of CS₂. *J. Polym. Sci., Part A: Polym. Chem.* **2009**, *47* (14), 3702-3709.
38. Antonietti, M.; Savatieiev, O.; Kurpil, B.; Dontsova, D. Photocatalytic system and applications. WO2019081036A1, 2019.
39. Knoppe, S.; Kothalawala, N.; Jupally, V. R.; Dass, A.; Buerger, T., Ligand dependence of the synthetic approach and chiroptical properties of a magic cluster protected with a bicyclic chiral thiolate. *Chem. Commun. (Cambridge, U. K.)* **2012**, *48* (38), 4630-4632.
40. Abbasi, M.; Nowrouzi, N.; Mousavi, S., Aerobic Oxidation of Thiols and In Situ Generated Thiols to Symmetrical Disulfides (Disulfanes) Catalyzed by Na₂S₄O₆. *ChemistrySelect* **2019**, *4* (42), 12227-12231.
41. Bandgar, B. P.; Sadavarte, V. S., One pot rapid synthesis of thiols from alcohols under mild conditions. *Synlett* **2000**, (6), 908-910.
42. Fritze, U. F.; von Delius, M., Dynamic disulfide metathesis induced by ultrasound. *Chem. Commun. (Cambridge, U. K.)* **2016**, *52* (38), 6363-6366.
43. Sorribes, I.; Corma, A., Nanolayered cobalt-molybdenum sulphides (Co-Mo-S) catalyse borrowing hydrogen C-S bond formation reactions of thiols or H₂S with alcohols. *Chem. Sci.* **2019**, *10* (10), 3130-3142.
44. Eriksen, K.; Ulfkjaer, A.; Soelling, T. I.; Pittelkow, M., Benzylic Thio and Seleno Newman-Kwart Rearrangements. *J. Org. Chem.* **2018**, *83* (18), 10786-10797.